

Cardiff MRCS OSCE Course: Surgical Anatomy and Surgical Pathology

Taught by clinical anatomists and surgeons, this highly regarded and greatly acclaimed course intended to help trainees prepare for the surgical anatomy and pathology components of the MRCS OSCE exam. The sessions were predominantly delivered by small group demonstrations and tutorials using anatomical prosections, relevant pathological specimens, osteology and surface anatomy. This course, which took into consideration the changes introduced in 2018: consolidated the candidate's core and applied surgical knowledge in anatomy and relevant pathology; provided a focused revision of pertinent exam topics in this area, and; aided the candidate's aptitude to handle the OSCE stations effectively. There was also a dedicated teaching session on clinically applied surface anatomy. The mock OSCE stations on the second day of the course covered surgical anatomy (prosections, osteology and surface anatomy), surgical pathology, surgical radiology, and surgical skills and patient safety.

Course Information

Course Date: 20th and 21st September 2019

Venue: Welsh Centre for Anatomical

Education, Sir Martin Evans Building, Cardiff University

Attendance: 40 Delegates

Aimed at: Delegates looking to take

their membership to the Royal College of Surgeons

Part B exam.

Course Fee: £395.00

Teaching Format Used:

- Demonstrations using anatomical prosections and cross-sections.
- Small group tutorials in osteology, topographic and surface anatomy.
- Interactive lecture in surgical pathology.
- Surface anatomy demonstration on live volunteer.
- Twenty mock OSCE stations.



Course Programme

Day One

0810 - 0820	Registration; Anatomy Lecture Theatre (Ground Floor), School of Biosciences; Coordinator - Ms R C Williams
0825	Start of Teaching in Anatomy Lecture Theatre
0825 - 0835	Introduction to the Format of the Course - Professor S Enoch Venue: Anatomy Lecture Theatre
0835 - 0900	Overview of Anatomy Relevant to MRCS OSCE - Professor S Enoch (25 mins);

Candidates Arrive to the Anatomy Centre (Dissection Room) at 0900 hours

Venue: Anatomy Lecture Theatre

0900 - 0905	Aprons and Formation of Groups
0905 - 1300	Small Group Demonstration (30 minutes per station) in the Dissection
	Room (including 20-minute break for refreshments from 1100 - 1120):

Small Group Demonstration (30 minutes per station); Dissection Room

- Station 1: Soft Tissues of the Neck, Larynx, Pharynx, Palate, Floor of Mouth, Tongue
- Station 2: Sutures, Vault of the Skull, Dural Partitions, Cranial Fossae, Foramina and Structures

 Traversing the Foramina
- Station 3: Pelvic Bone, Hip Joint, Gluteal Region and Thigh
- Station 4: Anterior Abdominal Wall, Abdominal Incisions, Inguinal Region and External Genitalia
- Station 5: Osteology of Vertebrae; Back and Spinal Cord
- Station 6: Scapula, Clavicle, Humerus, Brachial Plexus, Shoulder and Arm
- Station 7: Upper Limb Osteology, Shoulder Pathologies, Rotator Cuff Injuries

1300 - 1340	Lunch Break; Venue C0.12	

Course Programme

1340 - 1715 (including 20-minute break for refreshments from 1520 - 1540):

- Station 1: Soft Tissue of the Face, Orbit, Nasal Cavity, Lateral Wall of Nose, Infratemporal Fossa Pterygopalatine Fossa, Muscles of Mastication, TMJ
- Station 2: Liver, Pancreas, Spleen and Kidneys
- Station 3: Knee, Knee Joint, Lower Leg, Ankle and Foot
- Station 4: Stomach, Small and Large Bowel
- Station 5: Brain Anatomy, Ventricles, CSF, Hydrocephalus and Brain Tumours
- Station 6: Elbow, Forearm, Wrist, Hand
- Station 7: Lower Limb Osteology, Approaches to the Hip, Knee Arthroscopy, Compartment Syndrome, Tibial Fractures and Management

1715 - 1915 Surface Anatomy and OSCE Pointers - Professor S Enoch (105 mins)

Venue: Anatomy Lecture Theatre

1915 END OF DAY 1

<u>Day 2</u>

0745 Start of Day

0745 - 0845 Basic, General and System-Specific Pathology - Professor S Enoch (60 mins)

Venue: Anatomy Lecture Theatre

0845 - 1230 (including break for refreshments from 1020 - 1040)

Small Group Demonstration (30 minutes per station); Dissection Room

- Station 1: Revision of Skull, Face and Neck
- Station 2: Vascular Surgery, Carotids, AAA, PVD
- Station 3: Revision of Lower Limb
- Station 4: Pelvis, Perineum and Colorectal Surgery
- Station 5: Pathology Topics
- · Station 6: Mediastinum, Heart and Lung
- Station 7: Revision of Upper Limb

1230 - 1300 Lunch Break; Venue: C0.12

Course Programme

1315 - 1730 (with break for refreshments 1510 - 1530):

MOCK VIVA/OSCE/SPOTTERS/PATHOLOGY/PHYSIOLOGY

Venue: Dissection Room and Anatomy Lecture Theatre

Coordinator: Ms R C Williams

OSCE Stations:

- o Head and Neck
- o Spine
- o Thorax
- o Upper Limb
- o Abdomen
- o Pelvis
- o Lower Limb
- o Surface Anatomy
- o Osteology
- o Surgical Pathology
- o Critical Care
- o Applied Physiology
- o Radiology

1745 - 1900 Discussion of OSCEs

1900 End of Course!

Faculty List

Tutors

Mr Abhijeet Kumar, MBBS, MS(Orth), DNB(Orth), MNAMS, MCh, MRCS

Speciality Registrar in Trauma and Orthopaedics Royal Gwent Hospital, Newport

Mr Abhinav Singh, BSc, BMBS, MRCS

Speciality Trainee in Trauma and Orthopaedics Guy's and St Thomas' NHS Foundation Trust

Mr Ayush Singh, MBBS, MS(Orth), DNB (Orth), MRCS

Speciality Registrar in Trauma and Orthopaedics All Wales Deanery

Mr Charles Wallace, MD, MRCS

Registrar in Trauma and Orthopaedics Homerton University Hospital, London

Mr Chris Chalklin, MBBCh, MRCS

Speciality Registrar in General and Vascular Surgery University Hospital of Wales, Cardiff

Mr Edmund Leung, DMedSci, MRCS, FRCS

Consultant General Surgeon Hereford County Hospital, Hereford

Dr Hannah Shaw, PhD

Lecturer in Anatomy University of Cardiff

Mr Jonathan D'Souza, MS, MRCS

Speciality Registrar in Trauma and Orthopaedics Wrightington, Wigan and Leigh NHS Foundation Trust

Mr Joseph Merola, MRCS (Eng)

Clinical Fellow in Neurosurgery University Hospital of Wales, Cardiff

Mr Kahlan Al Kaisi, MBChB, MPH, MRCS(Ed)

Speciality Registrar in Trauma and Orthopaedic Surgery Hereford County Hospital, Hereford

Mr Kevin Conway, MB BCh, MD, FRCS (Gen Surg)

Consultant Vascular Surgeon Royal Glamorgan Hospital, Llantrisant

Mr Kudzayi Kutywayo, MBChB, MRCS

Speciality Registrar in Cardiothoracic Surgery Glenfield Hospital, Leicester

Mr Kumar Kaushik Dash, MBBS, MRCS(Ed)

Speciality Registrar in Orthopaedics Golden Jubilee National Hospital, Clydebank

Faculty List

Ms Lindsey Bulleid, BA, MBBCh, MRCS

Speciality Registrar in Neurosurgery University Hospital of Wales, Cardiff

Mr Murtadhah Mohammed Kurdi Jalal, MBChB, MRCS, MD

Speciality Registrar in Trauma and Orthopaedic Surgery Royal Infirmary of Edinburgh, Edinburgh

Mr Pramin Raut, MBBChir, MA(Cantab), MRCS

Speciality Trainee in Surgery Frimley Park Hospital, Surrey

Mr Ronak Ved, MBBCh, BSc, MRCS

Registrar in Neurosurgery University Hospital of Wales, Cardiff

Ms Sita Kotecha, MD, MRCS

Speciality Trainee in Surgery King's Mill Hospital, Nottinghamshire

Ms Swati Bhasin, MRCS

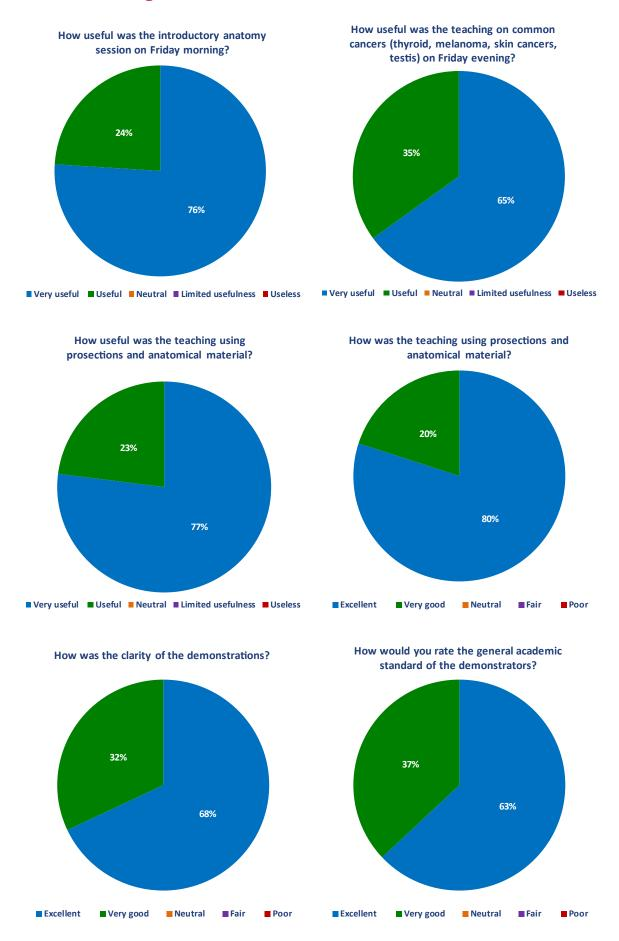
Speciality Trainee in Surgery Royal Wolverhampton Hospitals NHS Foundation Trust

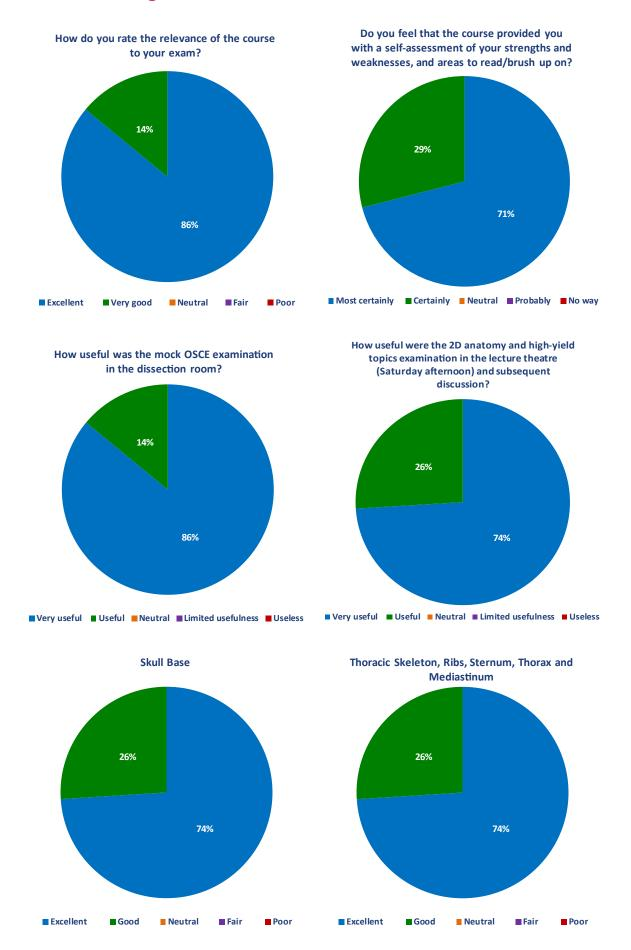
Mr Vipul Garg, MBBS, MS, MRCS

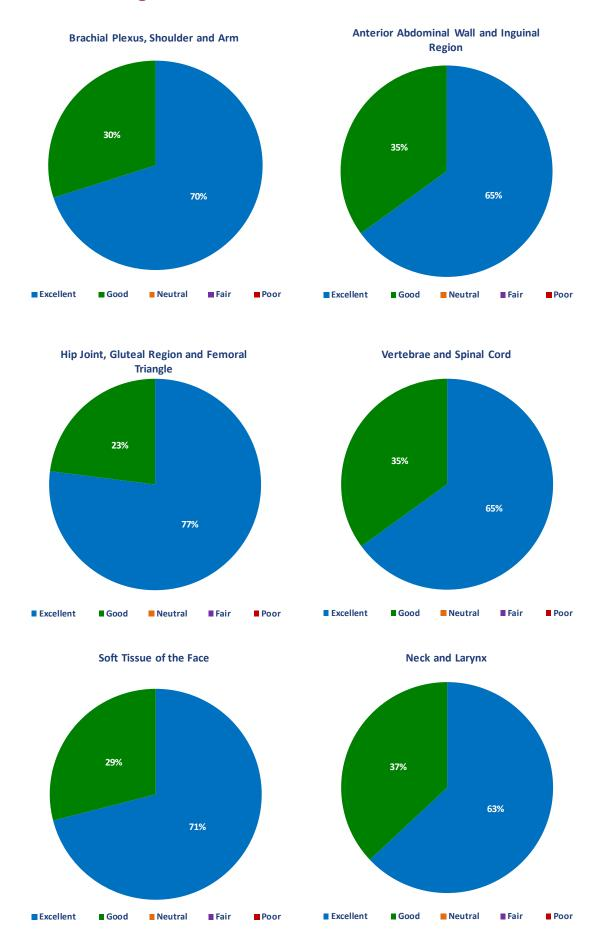
Speciality Doctor in Orthopaedic Surgery Wrexham Maelor Hospital, Wrexham

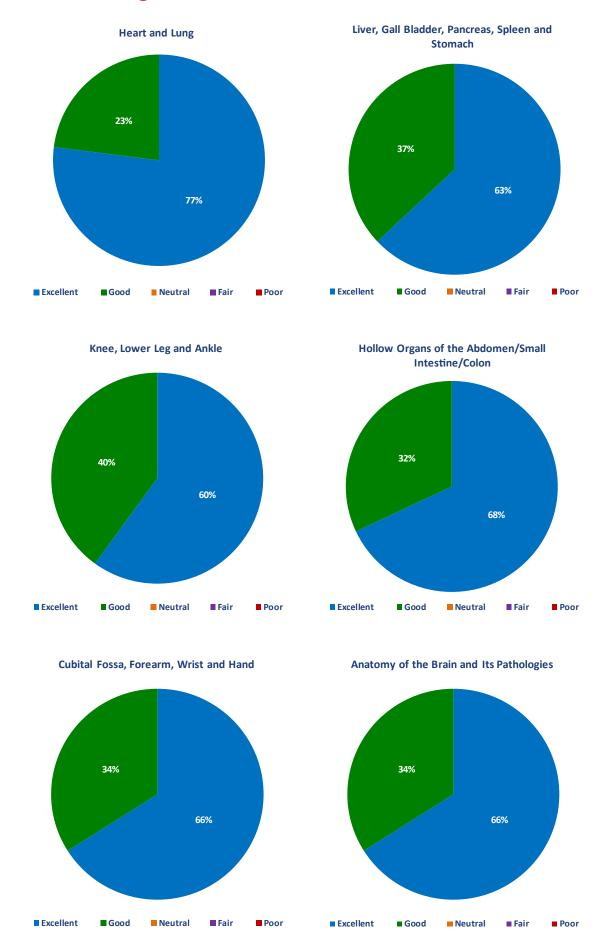
Miss Zoe James, MBBCh, MRCS

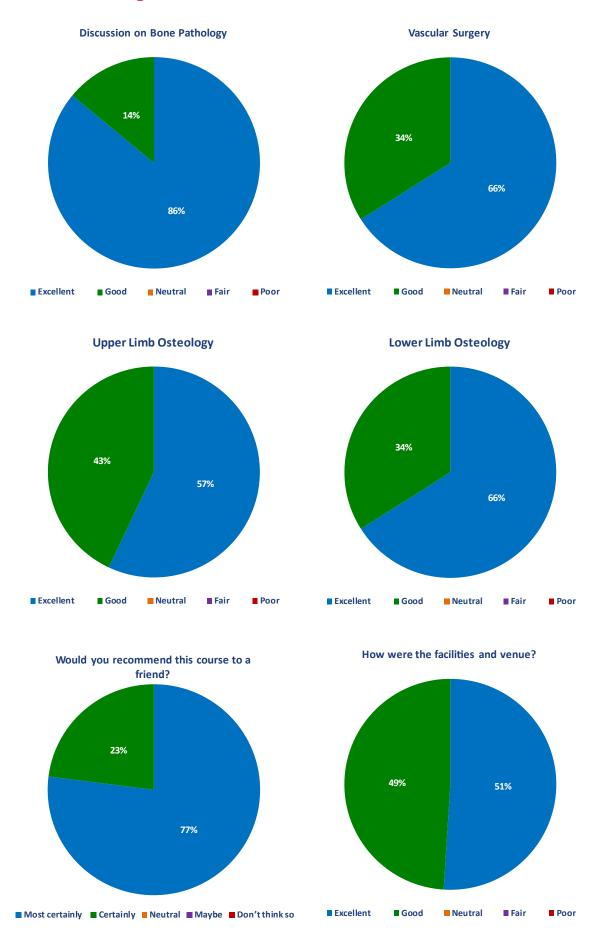
Speciality Registrar in Neurosurgery University Hospital of Wales, Cardiff

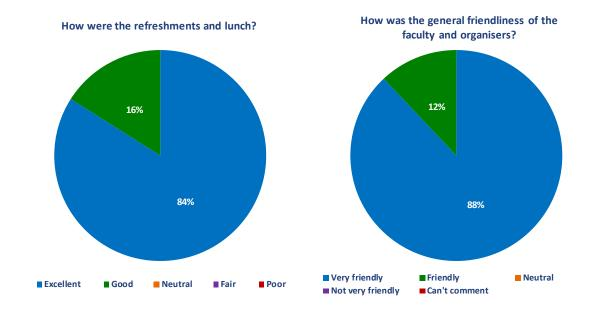












Individual Comments

Great. KA Bradford Teaching Hospitals NHS Foundation Trust, United Kingdom The course was well-designed and efficient. KW Kingston Public Hospital, Kingston, Jamaica Great. MA Mackay Base Hospital, Queensland, Australia It was very good. MM Leicester Royal Infirmary, Leicester, United Kingdom Great. TB Western General Hospital, Edinburgh, United Kingdom This was excellent to help familiarise yourself with prosections. HB University Hospital of Wales, Cardiff, United Kingdom Brilliant. **EW** Stepping Hill Hospital, Stockport, United Kingdom This was a very good course. SL Bristol Royal Infirmary, Bristol, United Kingdom The course provided an excellent review of exam topics, with a very good faculty. CK University Hospital Limerick, Limerick, Ireland It was very good. SS Whipps Cross University Hospital, London, United Kingdom

Individual Comments

The content and teaching were excellent. VK Wrightington, Wigan and Leigh NHS Trust, United Kingdom Great. TB Western General Hospital, Edinburgh, United Kingdom Excellent. MS Royal Preston Hospital, Preston, United Kingdom I would 100% recommend this course. It covers the high yield areas of the exam. WF Daisy Hill Hospital, Newry, Northern Ireland Good. AT Cambridge University Hospitals NHS Foundation Trust, United Kingdom This was a very intense course, but it gave me an overall picture of what to expect in the exam and how much we needed to learn. 10 Royal Glamorgan Hospital, Llantrisant, United Kingdom It was a worthwhile experience. SS Wrightington, Wigan and Leigh NHS Trust, United Kingdom Great. BY Russells Hall Hospital, Dudley, United Kingdom I enjoyed the course; it was a good experience before going into the exam, and it increased my confidence level. JA The course was very good; it has the potential to be the best.

Scunthorpe General Hospital, Scunthorpe, United Kingdom www.doctorsacademy.org 14

SN

Individual Comments

This was an excellent course; I will be recommending it to my colleagues. EC Derriford Hospital, Plymouth, United Kingdom Great. ΜI Royal Berkshire NHS Foundation Trust, United Kingdom It was very good. **VA** Warwick Hospital, Warwick, United Kingdom Great. MN Barts Health NHS Trust, United Kingdom The course provided excellent preparation for the exam. ΕM Cork University Hospital, Cork, Ireland It was very good. ZK Lister Hospital, Stevenage, United Kingdom The course provided quick revision before the exam. University Hospital of Derby and Burton, Derby, United Kingdom The content and support from the tutors were excellent. I would recommend this course to anyone applying for the MRCS Part B. It's a very solid course.

RP

Hamad Medical Corporation, Qatar

Brilliant. I think the crux of the usefulness of this course hinges on doing the preparatory work. I would suggest that this is strongly recommended to future attendees.

BK

Aberdeen Royal Infirmary, Aberdeen, United Kingdom



Doctors Academy is a UK-based International Non-Profit Organisation comprising of doctors, dentists and scientists that undertakes a diverse range of educational activities globally. The aim of the Academy is to disseminate information and exchange medical knowledge between professionals from diverse backgrounds working in a variety of healthcare settings. This is achieved by the provision of a number of attendance courses, publishing house, online resources and international events / competitions.

Courses (a selection):

Undergraduate:

- Final Year Medicine and Surgical Revision Courses
- Training the Clinical Anatomy Trainer
- Clinical Anatomy as Applied to Trauma and Emergency Medicine
- Surgical Anatomy of Important Operative Procedures
- Future Surgeons: Key Skills (RCSEd delivered)
- Structured Introduction to Surgical Skills

Postgraduate:

- MRCS Part A
- MRCEM Part A
- MRCS Part B OSCE
- DOHNS: Intensive Revision & OSCE
- Intercollegiate Basic Surgical Skills (RCSEd delivered)
- MRCP PACES Part 2
- FRCS (General Surgery) Exit Exam
- Cadaveric Ultrasound-Guided Musculoskeletal Intervention Course
- Ultrasound-Assisted Botulinum Toxin Injection for Neuromuscular Disorders
- Live Advanced Laparoscopic Colorectal Course



Forthcoming key events:

- International Medical Summer School
- International Academic and Research Conference
- World University Anatomy Challenge

Publications



publications.doctorsacademy.org

World Journal of Medical Education & Research



Peer-reviewed academic journal with ISSN.

No fee to view, read and download articles No subscription charges No submission fees No manuscript processing fee No publishing fee No cost to read, write or publish!

wjmer.co.uk

Online Revision Resources

DoctorExams consists of 1000s of questions with detailed explanations in MCQ, EMQ, SBA and SAQ formats. Questions are written by the Doctors Academy group of experienced clinicians and clinical academics, with mock exams and feedback on performance included to aid a candidate's focused revision of topics. Based on past exams, these questions are carefully crafted to suit the requirements of undergraduate students & postgraduate trainees undertaking relevant speciality exams.

Resources for:

- Medical Students

- General Surgery Exams

- Dental Students

- Plastic Surgery Exams

- International Entrance Exams

- DOHNS Exams

- MRCS Exams

www.doctorexams.co.uk

www.doctorsacademy.org