

Cardiff MRCS OSCE Course: Clinical and Procedural Skills

0-0

242

111

Feedback - September 2020

Cardiff MRCS OSCE Course: Clinical and Procedural Skills

In the Intercollegiate MRCS OSCE Exam, the 'Clinical and Procedural Skills' component, making up about 15-20% of the total marks, will test the candidate's capacity to apply sound basic science/clinical knowledge in a practical context. The candidate's ability to perform practical tasks related to surgery that require manual dexterity, hand-eye coordination and visual/spatial awareness will be assessed. In addition, it will also test aspects such as capacity, consent, theatre safety, WHO checklist and principles of safe surgery.

This intensive hands-on practical skills course took the candidate through all the procedures that have been examined in recent years, allowing practice in realistic exam conditions and providing structured feedback for further development. Candidates were provided with their scores and had the opportunity to discuss specific practical aspects with the examiners and recent successful candidates.



Сог	urse Information
Course Date:	9 th September 2020
Venue:	College of Physicians and Surgeons of Cardiff, Frazer Building, Cardiff
Attendance:	33 Delegates
Aimed at:	Delegates looking to take their membership to the Royal College of Surgeons Part B exam.
Course Fee:	£185.00

Highlights:

- Practical course with a high tutor-to-participant ratio.
- Hands-on sessions with scenarios simulating the real exam, as well as individual feedback and scores.

Topics Included:

- Surgical scrubbing.
- Safe use of local anaesthesia.
- Suturing techniques.
- Knot tying at depth.
- Surgical excision of a cutaneous lesion.
- Urinary catheterisation.
- · Consent and capacity.
- · Cannulation and venepuncture of high-risk patients.
- Epidural technique.
- · Lumbar puncture.
- Organising a theatre list.
- Appropriate radiology requesting.
- Discharge letter.
- Transfer documentation.
- Performing an FNA.
- Insertion of a chest drain.

Course Programme

0830 - 0845	Registration
0845 - 0855	Introduction to the Course and Structure of the Exam
0855 - 0915	Theatre Safety Principles, Gowning and Gloving
0915 - 0945	Handling Instruments, Suturing Techniques (simple and advanced), and Haemostatic Stitch
0945 - 1000	Break for Refreshments
1000 - 1220	Group Rotations (to include the following stations: Chest Drain Insertion; Male Urinary Catheterisation; Venepuncture of High Risk Patient; Cannulation; FNA; Knot Tying; Suturing; Excision of a Lesion; Wound Debridement; Interpretation of ABG Results)
	Suturing, Excision of a Lesion, wound Debnuement, interpretation of ADG Results)
1220 - 1255	Lunch
1220 - 1255 1255 - 1645	
	Lunch Group Rotations (to include the following stations: Chest Drain Insertion; Male Urinary Catheterisation; Venepuncture of High Risk Patient; Cannulation; FNA; Knot Tying;
1255 - 1645	Lunch Group Rotations (to include the following stations: Chest Drain Insertion; Male Urinary Catheterisation; Venepuncture of High Risk Patient; Cannulation; FNA; Knot Tying; Suturing; Excision of a Lesion; Wound Debridement; Interpretation of ABG Results)

Faculty

Mr Chris Chalklin, MBBCh, MRCS

Speciality Registrar in General and Vascular Surgery University Hospital of Wales, Cardiff

Mr Joseph Merola, MRCS (Eng)

Clinical Fellow in Neurosurgery University Hospital of Wales, Cardiff

Mr Naveen Mathai, MBBS, MS, DNB, MRCS (Eng), FRCS (JSCFE) Speciality Registrar and Senior Clinical Fellow

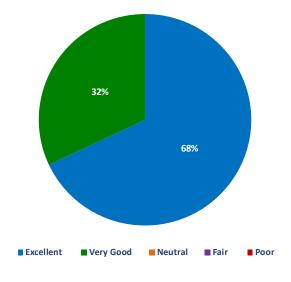
University Hospital of Wales, Cardiff

Mr Ronak Ved, MBBCh, BSc, MRCS Registrar in Neurosurgery University Hospital of Wales, Cardiff

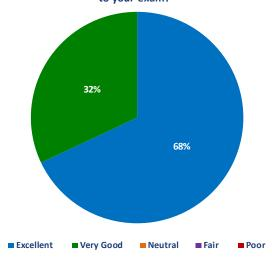
Miss Zoe James, MBBCh, MRCS

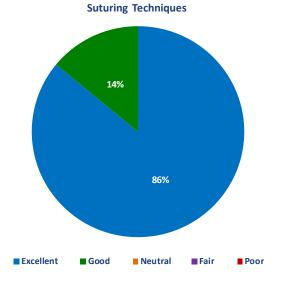
Speciality Registrar in Neurosurgery University Hospital of Wales, Cardiff









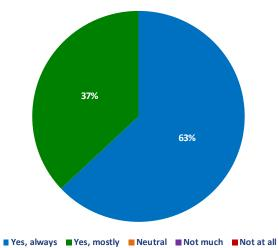


standard of the demonstrators?

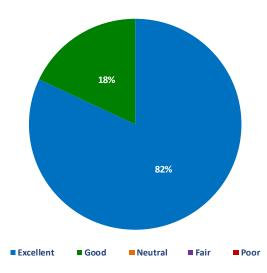
How would you rate the general academic

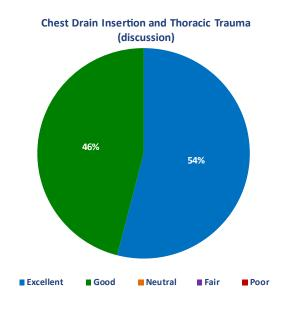
Excellent Very Good Neutral Fair Poor

Did you get sufficient chance to practice the stations?

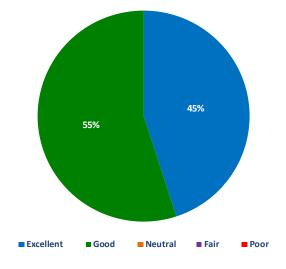


Excision of a Lesion

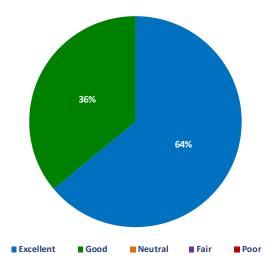


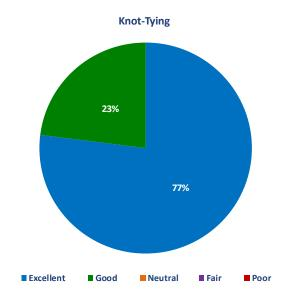




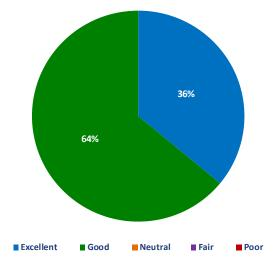




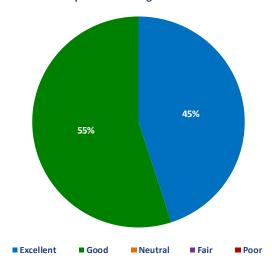




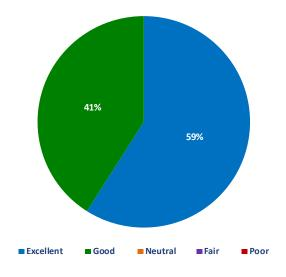
Fine Needle Aspiration Cytology



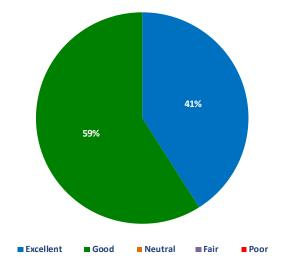
Venepuncture of High Risk Patient

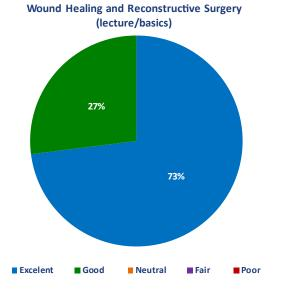






Pelvic Trauma (discussion)





Sutures and Needles (lecture/basics)

Neutral

Male Urinary Catheterisation

64%

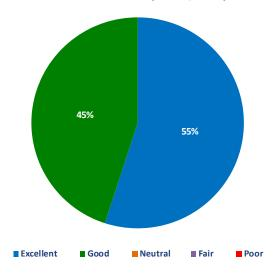
Good

Excellent

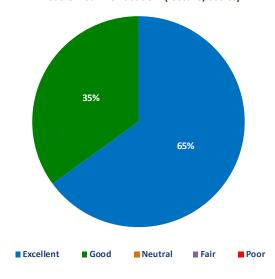
36%

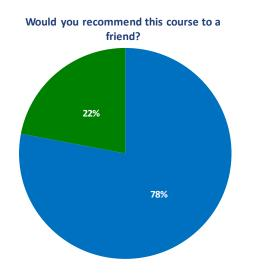
Fair

Poor

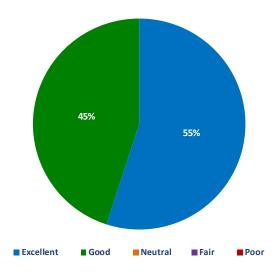


Theatre List Prioritisation (lecture/basics)

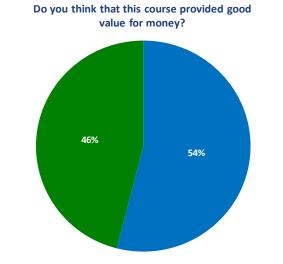




Most certainly Certainly Neutral May be Don't think so

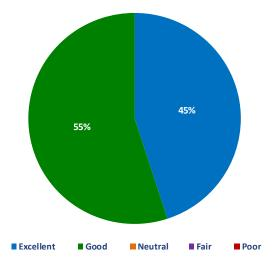


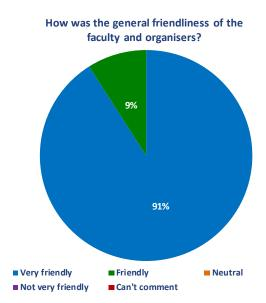




■ Most certainly ■ Certainly ■ Neutral ■ May be ■ Don't think so

How were the refreshments and lunch?





Individual Comments

Good.

AL Derriford Hospital, Plymouth, UK

Very useful, liked it.

AD

Doncaster and Bassetlaw Teaching Hospitals NHS Foundation Trust, UK

Excellent.

JS

Wirral University Teaching Hospital NHS Foundation Trust, UK

Excellent.

NN

Aintree University Hospital, Liverpool, UK

A fantastic course that has helped focus revision and go through things in detail that is difficult with ongoing COVID pandemic.

JH

Torbay District General Hospital, Torquay, UK

Great faculty who were keen and enthusiastic to teach and go over any doubts. Worth it. Thank you Prof Enoch and team for your hard work arranging the course to happen during COVID.

HM Derriford Hospital, Plymouth, UK

Fantastic.

PP Derriford Hospital, Plymouth, UK

In five intense days we've covered most of the syllabus for the exam, this I would never have achieved on my own. I got the general idea of what I need to review and lots of tips about station strategy either from recently examined peers or former examiners. The pre- and post-course resources are of very good quality and invaluable for further revision. Price for all five days may seem high but given the amount of human resources, use of cadavers and quality and amount of insider information I feel it was a good investment. The course considerably increased the probability of success - my impression is that by attending this course my chances to pass the exam have increased by 30-50%.

> JD Whipps Cross University Hospital, London, UK

Excellent.

MR Southampton General Hospital, Southampton, UK

Individual Comments

I enjoyed every bit of the course. It was a very high yield course covering important topics. The faculty were easily approachable, friendly and supportive. They identified strengths and weaknesses for a candidate to build on ahead of the exam. It gave me the much required confidence ahead of the exam.

AA

Southend University Hospital NHS Foundation Trust, UK

The course was excellent and I had a great experience. The content was relevant, the information was concise, and highlighted knowledge gaps in a friendly and supportive environment. Would recommend.

PL Walsall Healthcare NHS Trust, UK

Excellent.

OM Hinchingbrooke Health Care NHS Trust, UK

Very positive, as always!

AM Southmead Hospital, Bristol, UK

Excellent.

JA Royal Stoke University Hospital, Stoke-on-Trent, UK

Nice experience.

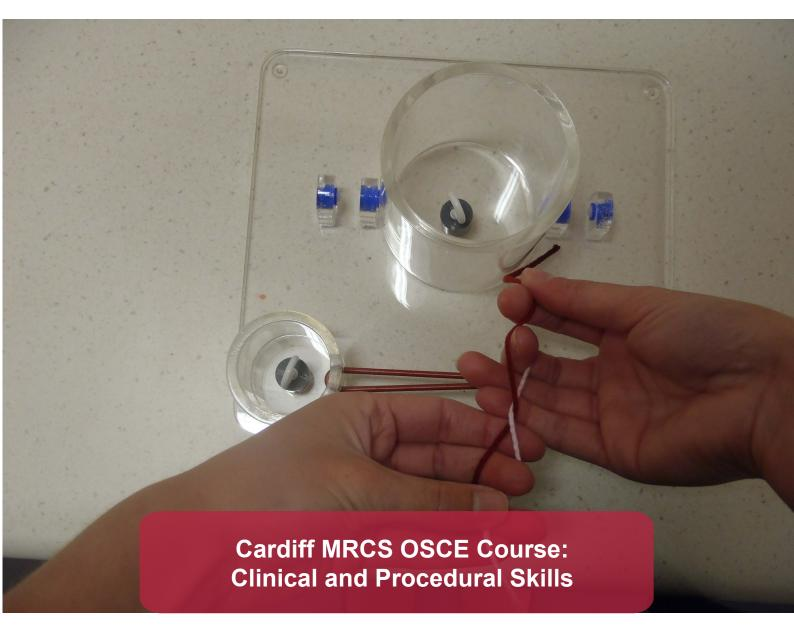
SS

University Hospital of Wales, Cardiff, UK

Very thorough and well thought out. Faculty were approachable and understood what was expected for the exam.

CJ Morriston Hospital, Swansea, UK





Feedback - September 2020